A Sub-Fund of TCW Funds, A Luxembourg-domiciled UCITS

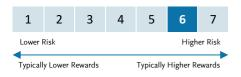
31 MAY 2025 | SHARE CLASS: AEHE | ISIN: LU1848748817 | BLOOMBERG: TCWGPHE MARKETING COMMUNICATION | FOR RETAIL INVESTORS



Sub-Fund Size
USD 4.53 Million

Net Asset Value EUR 180.94

Risk Level



The Risk Level figure shown is based on the PRIIPS KID SRI and/or UCITS KIID SRRI calculation.

| Characteristics | Sub-Fund | Index |
|----------------------------|-----------|-----------|
| Number of Equity Holdings | 22 | 1351 |
| 1 Yr Portfolio Turnover | 129.47% | _ |
| P/E Forecasted 1 Yr | 30.76 | 19.13 |
| P/E | 44.17 | 22.92 |
| PEG FY1 | 2.88 | 2.04 |
| Price/Book Value | 11.96 | 3.61 |
| EPS Growth 5 Yrs | 17.20% | 13.69% |
| 5 Yr Revenue Growth | 13.36% | 11.13% |
| Debt/Capital | 0.73 | 0.53 |
| Average Market Cap. | \$297.11B | \$731.22B |
| Median Market Cap. | \$65.32B | \$24.00B |
| Tracking Error (5 Yrs) | 6.33% | _ |
| Standard Deviation (5 Yrs) | 16.94% | 14.61% |

Share Class

| Description | Retail |
|-------------------|--------------|
| NAV Currency | EUR |
| Currency Exposure | EUR (hedged) |

Fees

| Management Fees | 1.80% |
|--------------------------|--|
| Ongoing Charges | 2.05% |
| Performance Fees | None |
| Redemption Fee | None |
| Maximum Subscription Fee | Up to 4.5% to the benefit of distributor |

Sustainable Finance Disclosure Regulation (SFDR) Categorization: ARTICLE 8

SFDR Categorisation sets out how the fund is categorised for the purposes of Regulation (EU) 2019/2088 on Sustainability-related Disclosures in the Financial Services Sector. Article 8 Sub-Funds promote environmental and/or social characteristics with further details set out in the Prospectus and relevant Sub-Fund Supplement.

Investment Objective & Philosophy

The Sub-Fund's investment objective is to seek long-term capital appreciation by investing in a small number of enduring businesses that are run by talented leaders who prudently reinvest free cash flow. In this way we seek to build a compounding machine. The Sub-Fund invests primarily in common stocks of companies in Developed Market Countries. The Sub-Fund intends to achieve its objective by investing in a portfolio of companies that the portfolio manager believes are enduring, cash generating businesses whose leaders prudently manage their environmental, social, and financial resources and whose shares are attractively valued relative to the free cash flow generated by the businesses.

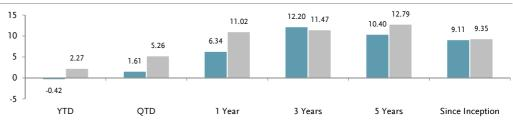
The TCW Global Premier Equities Fund is an ESG Promotion Sub-Fund and promotes and integrates ESG risks factors and sustainable investments in its investment strategy within the meaning of Article 8 of the SFDR. The Fund employs a proprietary Sustainable Investment Framework to evaluate and score companies and other securities with regards of any identified Sustainability Risks and Sustainability Factors. Factors incorporated in the proprietary research score vary by asset class and may include indicators such as factors related to physical and transition climate risk, lending standards and practices, deal terms and governance, and community impact among many other topics.

From 11 March 2025, the Sub-Fund is categorised as an Article 8 Sub-Fund that promotes environmental and/or social characteristics with further details set out in the Propsectus and relevant Sub-Fund Suppliment. Please see www.tcw.com/Products/Funds.

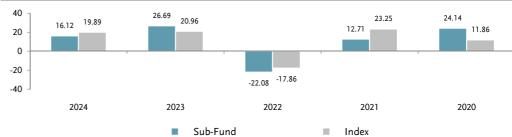
Monthly Returns (%, EUR)

| | | | | | | | | | | | | | Year | |
|------|-------|-------|-------|-------|-------|-------|------|-------|-------|-------|-------|-------|----------|--------|
| | Jan | Feb | Mar | Apr | May | Jun | Jul | Aug | Sep | Oct | Nov | Dec | Sub-fund | Index |
| 2025 | 3.17 | -0.52 | -4.51 | 0.04 | 1.56 | - | - | - | - | - | - | - | -0.42 | 2.27 |
| 2024 | 3.79 | 3.23 | 1.85 | -4.10 | 3.91 | 3.69 | 2.51 | 3.81 | 1.14 | -3.48 | 5.27 | -5.83 | 16.12 | 19.89 |
| 2023 | 6.04 | -0.96 | 3.91 | 0.19 | -0.58 | 6.66 | 1.91 | -1.01 | -5.01 | -1.65 | 11.13 | 4.35 | 26.69 | 20.96 |
| 2022 | -9.46 | -4.00 | 1.71 | -6.96 | -1.72 | -6.33 | 9.72 | -6.68 | -7.98 | 6.46 | 6.72 | -3.86 | -22.08 | -17.86 |
| 2021 | -5.85 | 0.96 | 3.14 | 5.64 | -0.75 | 2.97 | 1.99 | 1.99 | -5.12 | 5.20 | -2.35 | 5.03 | 12.71 | 23.25 |

Performance (%, EUR)



Calendar Year Performance (%, EUR)



Source: Morningstar. Returns not annualized if less than one year.

Past performance is not a reliable indicator of future results. Returns may increase or decrease as a result of currency fluctuations. All returns are net of fees and are gross of taxation.

Index – MSCI World: A free float-adjusted market capitalization weighted index that is designed to measure the equity market performance of developed markets.

A Sub-Fund of TCW Funds, A Luxembourg-domiciled UCITS



Subscription/Redemption Information

NAV ValuationDaily Forward PricingSubscription/Redemption Deadline10:00 PM Luxembourg TimeMinimum Subscription1 Share

Sub-Fund Managers

Eli Horton David Epstein, CFA

Codes

| LU1848748817 |
|--------------|
| TCWGPHE |
| N/A |
| N/A |
| 43029172 |
| N/A |
| |

General Sub-Fund Information

| Legal Status | Sub-Fund of a Luxembourg SICAV - UCITS |
|---------------------------|--|
| Countries of Registration | LU, FR, IT, CH |
| Custodian Bank | Société Générale Luxembourg |
| Inception Date | 13 August 2018 |
| Close of Fiscal Year | 30 September |

Portfolio Composition

| Top Ten Securities (%) ¹ | Country Breakdown (%) | | | Sector Breakdown (%) | | | | |
|-------------------------------------|-----------------------|---------------|--------|----------------------|--------------------|--------|-------|------------|
| TRANSDIGM GROUP INC | 9.12 | · | Weight | Index | Sector | Weight | Index | Difference |
| WASTE CONNECTIONS INC | 7.39 | United States | 90.32 | 71.46 | Information | 20.06 | | |
| FISERV INC | 6.78 | Canada | 9.68 | 3.21 | Technology | 29.86 | 24.92 | 4.94 |
| MICROSOFT CORP | 5.00 | | | | Industrials | 28.42 | 11.43 | 16.99 |
| HEICO CORP | 4.98 | | | | Financials | 27.18 | 17.20 | 9.98 |
| MASTERCARD INC CLASS A | 4.94 | | | | Consumer | | | |
| VISA INC CLASS A | 4.89 | | | | Discretionary | 6.28 | 10.41 | -4.13 |
| FAIR ISAAC CORP | 3.94 | | | | Communication Svcs | 2.64 | 8.24 | -5.60 |
| MORNINGSTAR INC | 3.68 | | | | Health Care | 1.85 | 9.85 | -8.00 |
| AMETEK INC | 3.64 | | | | Cash | 3.78 | _ | 3.78 |

Current Active Share 92.35%

Active Share = Sum of the absolute value of the differences of the weight of each TCW Global Premier Equities Fund vs. the weight of each MSCI World holding and dividing by two.

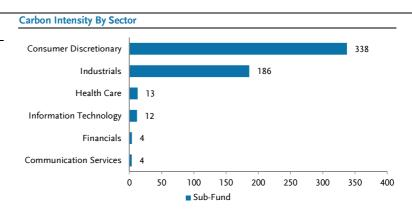
Source: TCW

Portfolio characteristics and securities are subject to change at any time.

¹ It should not be assumed that an investment in the securities listed was or will be profitable. Security percentages are calculated on the total net asset value, including cash and cash equivalents.

Sustainability





Source: TCW, Bloomberg, MSCI ¹ Weighted Average Carbon Intensity measure represents the weighted average summary of the portfolio company's most recently reported or estimated Scope 1 and 2 emissions normalized by the most recently available sales in million USD. ² Carbon Reduction: Carbon intensity reduction relative to benchmark and/or universe. Applies to corporate issuers.

A Sub-Fund of TCW Funds, A Luxembourg-domiciled UCITS



RISKS

The Share Class is assigned to this risk category because of price variations resulting from its currency and the nature of the Sub-Fund's investments and strategy. The above rating is based on the historic volatility of the Share Class and may not be a reliable indication of the future risk profile of the Share Class. The risk and reward category shown is not guaranteed to remain unchanged and may shift over time. The lowest category does not mean a risk-free investment.

Equity investments entail equity risk and price volatility risk. The value of stocks and other equity securities will change based on changes in a company's financial condition and in overall market and economic conditions. Sub-Funds investing in mid and small cap companies involve special risks including higher volatility and lower liquidity. The Sub-Fund will typically invest a portion of its assets in securities or other financial instruments issued by companies in the financial services sector, including, without limitation, the banking, brokerage and insurance industries. Changes to government regulations, interest rates, or general economic conditions may detrimentally affect the Sub-Fund because of the Sub-Fund's investments in the financial services sector. Investments in foreign securities may involve greater risks than investing in U.S. securities due to, among others, less publicly available information, less stringent and less uniform accounting, auditing and financial reporting standards, less liquid and more volatile markets, higher transaction and custody costs, additional taxes, less investor protection, delayed or less frequent settlement, political or social instability, civil unrest, acts of terrorism, and regional economic volatility.

GENERAL

This marketing document is issued by TCW Funds (the "Fund"). It is neither directed to, nor intended for distribution or use by, any person or entity who is a citizen or resident of or located in any locality, state, country or jurisdiction where such distribution, publication, availability or use would be contrary to law or regulation. Only the latest version of the Fund's prospectus, key investor information documents, articles of incorporation, annual and semi-annual reports (if any) may be relied upon as the basis for investment decisions. These documents and other information regarding the Fund are available at no cost on www.fundsquare.net, www.TCW.com, or at TCW Funds, 3, rue Jean Piret, L-2350 Luxembourg. The Fund has been set up under the laws of the Grand-Duchy of Luxembourg.

The information and data presented in this document are not to be considered as an offer or solicitation to buy, sell or subscribe to any securities or financial instruments. Information, opinions and estimates contained in this document reflect a judgment at the original date of publication and are subject to change without notice. The Fund has not taken any steps to ensure that the securities referred to in this document are suitable for any particular investor and this document is not to be relied upon in substitution for the exercise of independent judgment. Tax treatment depends on the individual circumstances of each investor and may be subject to change in the future. Before making any investment decision, investors are recommended to ascertain if this investment is suitable for them in light of their financial knowledge and experience, investment goals and financial situation, or to obtain specific advice from an industry professional.

SUSTAINABILITY

Sustainable Investing Risk: The risk that the Sub-Funds, Funds, or Portfolios sustainable investment strategy may select or exclude securities of certain issuers for non-financial reasons, and that the Sub-Funds, Funds, or Portfolio's performance will differ from Sub-Funds, Funds, or Portfolios that do not utilize an sustainable investing strategy. For example, the application of this strategy could affect the Sub-Funds, Funds, or Portfolios exposure to certain sector or types of investments, which could negatively impact the Sub-Funds, Funds, or Portfolio's performance. Additionally, an investment's sustainable performance or the Adviser's assessment of such performance may change over time, which could cause the Sub-Funds, Funds, or Portfolio's to temporarily hold securities that do not comply with the Sub-Funds, Funds, or Portfolio's sustainable investment criteria. Sustainable investing is qualitative and subjective by nature, and there is no guarantee that the criteria used by the Adviser or any judgement exercised by the Adviser will reflect the opinions of any particular investor. Sub-Funds, Funds, or Portfolio's with sustainable investment strategies are generally suited for long-term rather than short-term investors.

Sustainability Data Risks: TCW uses best efforts to collect data relevant to the indicators and data collated by third-party providers. In certain instances, data is estimated by TCW. Where TCW uses third-party data it does so relying on the due diligence of that provider but cannot guarantee the accuracy of third-party data. There are also limitations with respect to availability of sustainability data in certain sectors. For a number of the indicators there is wide variance amongst the data points provided by third-party data providers, as well as differences between third-party provided data and company disclosure. Additionally, company disclosures for a given indicator may vary in the calculation methodology limiting cross comparability. Market conditions affect certain ratios, calculation methodologies are evolving, and data availability is changing and investor understanding of sustainability risks may be subjective and evolving. Where sustainable data is not available, TCW may need to carry out estimations. In addition, there are many instances where TCW analysts disagree with third party research assessments. Further, TCW's evaluation of sustainability criteria based on this data is subjective and may change over time. Evaluation of sustainability data is subjective and may change due to market conditions, developments in methodologies, data coverage or as understanding of Sustainability Risks evolves.

MSCI DATA

This disclosure was developed using information from MSCI ESG Research LLC or its affiliates or information providers. Although TCW's information providers, including without limitation, MSCI ESG Research LLC and its affiliates (the "ESG Parties"), obtain information (the "Information") from sources they consider reliable, none of the ESG Parties warrants or guarantees the originality, accuracy and/or completeness, of any data herein and expressly disclaim all express or implied warranties, including those of merchantability and fitness for a particular purpose. The Information may only be used for your internal use, may not be reproduced or redisseminated in any form and may not be used as a basis for, or a component of, any financial instruments or products or indices. Further, none of the Information can in and of itself be used to determine which securities to buy or sell or when to buy or sell them. None of the ESG Parties shall have any liability for any errors or omissions in connection with any data herein, or any liability for any direct, indirect, special, punitive, consequential or any other damages (including lost profits) even if notified of the possibility of such damages.

A Sub-Fund of TCW Funds, A Luxembourg-domiciled UCITS



FOR RESIDENTS OF THE EU AND THE UK

The investments referred to in this brochure may not be suitable for all investors. It is categorically offered at the request of the recipient who is categorised as a Professional Client or an Eligible Counterparty under applicable law. This brochure is directed at persons who are classified as Professional clients and Eligible Counterparties only.

The distribution of this brochure in certain jurisdictions may require that it is translated into the official language of those countries. Should any inconsistency arise between the official language version and the English version, the official language version shall prevail for the relevant investors. Currency movements may affect the value of investments. Investors should also be aware that the value and income of any securities or investments and the price of shares and the income derived from them, which are mentioned in this brochure, may fall as well as rise. Past performance is not a guarantee to future performance.

Under no circumstances should information or any part of it be copied, reproduced or redistributed.

In the EU this marketing document has been issued by TCW Italy SIM S.p.A. Company No. 11696250965. Registered in Italy with registered office at: Piazzale Biancamano, 8 | 20121 Milan | Italy. Authorised and regulated by Consob and Bank of Italy registered in the SIM Register maintained by Consob with the No. 309 (First registration resolution n. 22074 of 10 November 2021).

FOR RESIDENTS OF THE UK ONLY

TCW Europe Limited is authorised and regulated by the Financial Conduct Authority. Firm Reference Number: 613681 33 Cork Street, 4th floor I London W1S 3NQ, UK. UK company number: 08802205

FOR RESIDENTS OF SINGAPORE

This document has not been registered as a prospectus with the Monetary Authority of Singapore. The offer which is the subject of this document is not allowed to be made to the retail public in Singapore. Accordingly, this document and any other document or material in connection with the offer or sale, or invitation for subscription or purchase, of Shares may not be circulated or distributed, nor may Shares be offered or sold, or be made the subject of an invitation for subscription or purchase, whether directly or indirectly, to persons in Singapore other than (i) to an institutional investor pursuant to Section 304 of the Securities and Futures Act, Chapter 289 of Singapore (the "SFA") in accordance with the conditions specified in that section, (ii) a relevant person pursuant to Section 305(1) of the SFA in accordance with the conditions specified in that section or (iv) otherwise pursuant to, and in accordance with the conditions of, any other applicable provision of the SFA.

FOR RESIDENTS OF HONG KONG

WARNING: This document in respect of the funds described herein (each a "Fund" and collectively, the "Funds") is provided to potential investors in Hong Kong solely by TCW Asia Limited, a Hong Kong company that is licensed for Type 1 (Dealing in Securities) activities under the Securities and Futures Ordinance (Chapter 571 of the Laws of Hong Kong), and regulated by the Hong Kong Securities and Futures Commission.

The contents of this document have not been reviewed by any regulatory authority in Hong Kong. You are advised to exercise caution in relation to the offer. If you are in any doubt about any of the contents of this document, you should obtain independent professional advice.

This document has not been registered by the Registrar of Companies in Hong Kong. The fund is a collective investment scheme as defined in the Securities and Futures Ordinance of Hong Kong (the "Ordinance") but has not been authorised by the Securities and Futures Commission pursuant to the Ordinance. Accordingly, the fund may only be offered or sold in Hong Kong to persons who are "professional investors" as defined in the Ordinance and any rules made under the Ordinance or in circumstances which are permitted under the Companies (Winding Up and Miscellaneous Provisions) Ordinance of Hong Kong and the Ordinance. In addition, this document may not be issued or possessed for the purposes of issue, whether in Hong Kong or elsewhere, and units in the fund may not be disposed of to any person unless such person is outside Hong Kong, such person is a "professional investor" as defined in the Ordinance and any rules made under the Ordinance or as otherwise may be permitted by the Ordinance.

FOR RESIDENTS OF SWITZERLAND

This is an advertising document. The state of the origin of the Fund is the Grand Duchy of Luxembourg. In Switzerland, this document may only be provided to qualified investors within the meaning of Art. 10 Para. 3 and 3ter CISA. The representative in Switzerland is Acolin Fund Services AG, Maintower, Thurgauerstrasse 36/38, CH-8050 Zurich, whilst the Paying Agent is Banque Cantonale de Genève, 17, quai de l'Ile, CH – 1204 Geneva. The basic documents of the Fund, such as the prospectus, the key investor information document (KIID), the articles of association, as well as the annual and, if applicable, semi-annual report may be obtained free of charge at the registered office of the Swiss Representative. The current document is intended for information purposes only and shall not to be used as an offer to buy and/or sell shares. Past performance is no indication of current or future performance. The performance data do not take account of the commissions and costs incurred on the issue and redemption of units.